
# MC-K12S-12-72



Monopole Co-location T-Frame Kit, 10 in to 30 in OD, 12 ft face, includes pipe

#### **OBSOLETE**

This product was discontinued on: August 18, 2022 Replaced By:

MC-K12M-12-72 Monopole Co-location T-Frame kit, 12 in to 50 in OD, 12 ft 6 in face, includes pipe

#### Product Classification

**Product Type**Monopole T-frame kit

General Specifications

**Monopole**, 254–762 mm (10–30 in) OD

Pipe, quantity 12
Sectors, quantity 3

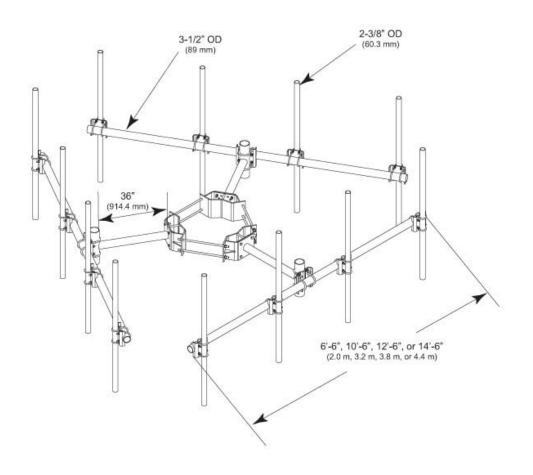
#### Dimensions

Height 1.828.8 mm | 72 in **Face Width** 3.81 m | 12.5 ft Width 3810 mm | 150 in Length 914.4 mm | 36 in **Pipe Length** 1,828.8 mm | 72 in Mounting Diameter, maximum 762 mm | 30 in **Mounting Diameter, minimum** 254 mm | 10 in **Pipe Outer Diameter** 60.96 mm | 2.4 in Stand-off Distance 914.4 mm | 36 in



# MC-K12S-12-72

## Outline Drawing



## Material Specifications

Material Type Hot dip galvanized steel

Mechanical Specifications

Wind Rating 120 mph (BWS) at 150 ft AGL | 140 mph (3-second gust) at 150 ft AGL using Exposure

D per FBC

**Wind Rating Criteria** Four 72 in x 8 in panel antennas per sector

Wind Rating Test Method TIA/EIA-222

**Environmental Specifications** 

**EPA** with 1/2 in (12 mm) radial ice  $1.347 \text{ m}^2 + 14.5 \text{ ft}^2$ 

**EPA without ice**  $1.059 \text{ m}^2 \mid 11.4 \text{ ft}^2$ 

**COMMSCOPE®** 

# MC-K12S-12-72

## Packaging and Weights

Included Cellular pipe frames | Pipe mounts | Ring mount | Stand-off arms

Packaging quantity

**Weight, net** 523.4 kg | 1,153.9 lb

## Regulatory Compliance/Certifications

#### Agency Classification

ISO 9001:2015 Designed, manufactured and/or distributed under this quality management system



#### Included Products

MC-K12S-B – Monopole Co-location T-Frame Kit, 10 in to 30 in OD, 12 ft face, pipe ordered

separately

MT-219-H – Pipe Mount Kit - 2-3/8" TO 3-1/2" PIPE - pipe not included MT-651 – Plain End Pipe, 2-3/8 in OD x 72 in .120" A500C 46Ksi

### \* Footnotes

Wind Rating BWS—Base Wind Speed; FBC—Florida Building Code

**EPA with 1/2 in (12 mm) radial ice** EPA—Effective Projected Area

**EPA without ice** EPA—Effective Projected Area

# MC-K12S-B



Monopole Co-location T-Frame Kit, 10 in to 30 in OD, 12 ft face, pipe ordered separately

#### Product Classification

**Product Type**Monopole T-frame kit

General Specifications

**Mounting** Monopole, 254–762 mm (10–30 in) OD

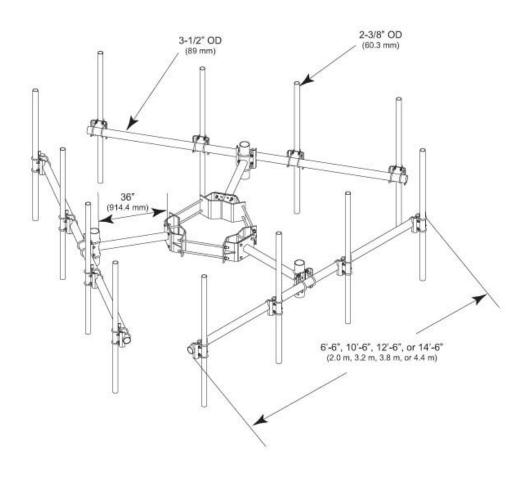
Pipe, quantity 0
Sectors, quantity 3

#### Dimensions

Height 10 in | 254 mm **Face Width** 12.5 ft | 3.81 m Width 150 in | 3810 mm Length 36 in | 914.4 mm **Mounting Diameter, maximum** 30 in | 762 mm 10 in | 254 mm **Mounting Diameter, minimum Pipe Outer Diameter** 2.4 in | 60.96 mm **Stand-off Distance** 36 in | 914.4 mm

# MC-K12S-B

## Outline Drawing



## Material Specifications

Material Type Hot dip galvanized steel

Mechanical Specifications

Wind Rating 120 mph (BWS) at 150 ft AGL | 140 mph (3-second gust) at 150 ft AGL using Exposure

D per FBC

**Wind Rating Criteria** Four 72 in x 8 in panel antennas per sector

Wind Rating Test Method TIA/EIA-222

**Environmental Specifications** 

EPA with 1/2 in (12 mm) radial ice  $14.5 \text{ ft}^2 \mid 1.347 \text{ m}^2$ EPA without ice  $11.4 \text{ ft}^2 \mid 1.059 \text{ m}^2$ 

Page 5 of 10



# MC-K12S-B

## Packaging and Weights

Included Cellular pipe frames | Ring mount | Stand-off arms

Packaging quantity

**Weight, net** 759.9 lb | 344.685 kg

## Regulatory Compliance/Certifications

Agency Classification

ISO 9001:2015 Designed, manufactured and/or distributed under this quality management system



### \* Footnotes

Wind Rating BWS—Base Wind Speed; FBC—Florida Building Code

EPA with 1/2 in (12 mm) radial ice EPA-Effective Projected Area

**EPA without ice** EPA—Effective Projected Area

# MT-219-H



### Pipe Mount Kit - 2-3/8" TO 3-1/2" PIPE - pipe not included

### **Product Classification**

**Product Type** Pipe mount kit

General Specifications

**Mounting** Pipe, 60.3 mm (2-3/8 in ) OD | Pipe, 88.9 mm (3-1/2 in) OD

**Dimensions** 

 Height
 254 mm | 10 in

 Width
 127 mm | 5 in

 Length
 127 mm | 5 in

 Mounting Diameter, maximum
 88.9 mm | 3.5 in

**Mounting Diameter, minimum** 60.325 mm | 2.375 in

Material Specifications

Material Type Hot dip galvanized steel

Packaging and Weights

Included Crossover bracket | U-bolts

Packaging quantity 1

**Weight, net** 4.9 kg | 10.803 lb

Regulatory Compliance/Certifications

Agency Classification

ISO 9001:2015 Designed, manufactured and/or distributed under this quality management system

REACH-SVHC Compliant as per SVHC revision on www.commscope.com/ProductCompliance

ROHS Compliant UK-ROHS Compliant



# MT-219-H





### Plain End Pipe, 2-3/8 in OD x 72 in .120" A500C 46Ksi

#### **Product Classification**

Product Type Plain end pipe

### General Specifications

Pipe, quantity 1

#### **Dimensions**

 Height
 60.96 mm | 2.4 in

 Width
 60.96 mm | 2.4 in

 Length
 1,828.8 mm | 72 in

 Pipe Length
 1,828.8 mm | 72 in

 Pipe Outer Diameter
 60.96 mm | 2.4 in

 Material Thickness
 3.048 mm | 0.12 in

### Material Specifications

Material Type A500 | Hot dip galvanized steel

Material Grade C

Material Strength 46 KSI

## Packaging and Weights

**Included** Pipe **Packaging quantity** 1

**Weight, net** 8 kg | 17.637 lb

### Regulatory Compliance/Certifications

Agency Classification

CHINA-ROHS Above maximum concentration value

ISO 9001:2015 Designed, manufactured and/or distributed under this quality management system

COMMSC PE°

# MT-651

ROHS UK-ROHS Compliant/Exempted
Compliant







COMMSCOPE®

Page 10 of 10