E15V90P34



Twin Quadplexer, dc bypass on all ports

- Industry leading PIM performance
- Twin configuration
- dc/AISG pass-through on all frequency ports
- Suitable for feeders cables reduction
- Designed for network Modernization, introduction of LTE2600 on existing site

OBSOLETE

This product was discontinued on: December 31, 2023

Replaced By:

E16V90P34 Twin Quadplexer, dc bypass on all ports, with 4.3-10 connectors

Product Classification

Product Type Quadplexer

General Specifications

Product Family CBC7182126

Color Gray

Common Port Label PORT 0 COM

Modularity 2-Twin

Mounting Pole | Wall

Mounting Pipe Hardware Band clamps (2)

RF Connector Interface 7-16 DIN Female

RF Connector Interface Body StyleMedium neck

Dimensions

 Height
 210 mm | 8.268 in

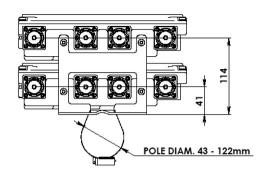
 Width
 250 mm | 9.843 in

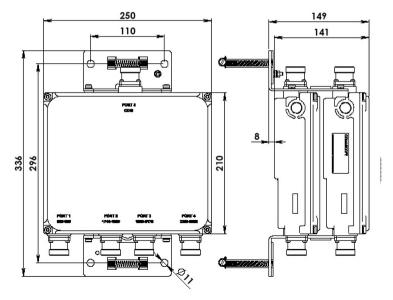
 Depth
 141 mm | 5.551 in

Mounting Pipe Diameter Range 42.6–122 mm

Outline Drawing







Electrical Specifications

Impedance 50 ohm

License Band, Band PassAPT 700 | AWS 2000 | CEL 850 | CEL 900 | DCS 1800 | EDD 800 | IMT

2100 | IMT 2600 | LMR 800 | LMR 900 | PCS 1900

Electrical Specifications, dc Power/Alarm

dc/AISG Pass-through, combiner

Branch 1 | Branch 2 | Branch 3 | Branch 4

dc/AISG Pass-through, demultiplexer

Branch 1 | Branch 2 | Branch 3 | Branch 4

Lightning Surge Current 5 kA

Lightning Surge Current Waveform 8/20 waveform

Electrical Specifications, AISG

AISG Carrier 2176 KHz ± 100 ppm

Page 2 of 4

E15V90P34

Insertion Loss, maximum0.5 dBReturn Loss, minimum10 dB

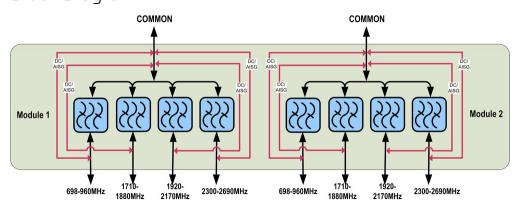
Electrical Specifications

Sub-module	1 2	1 2	1 2	1 2
Branch	1	2	3	4
Port Designation	PORT 1 698-960	PORT 2 1710-1880	PORT 3 1920-2170	PORT 4 2300-2690
License Band	CEL 850, Band Pass CEL 900, Band Pass EDD 800, Band Pass LMR 800, Band Pass LMR 900, Band Pass	DCS 1800, Band Pass	IMT 2100, Band Pass AWS 2000, Band Pass PCS 1900, Band Pass	IMT 2600, Band Pass

Electrical Specifications, Band Pass

Frequency Range, MHz	698-960	1710-1880	1920-2170	2300-2690
Insertion Loss, typical, dB	0.2	0.3	0.3	0.25
Return Loss, typical, dB	20	20	20	20
Isolation, minimum, dB	50	50	50	50
Input Power, RMS, maximum, W	300	300	300	250
3rd Order PIM, typical, dBc	-160	-160	-160	-160
3rd Order PIM Test Method	Two +43 dBm carriers			

Block Diagram



Mechanical Specifications

Wind Speed, maximum 216 km/h (134 mph)

Environmental Specifications

COMMSCOPE®

E15V90P34

Operating Temperature $-40 \,^{\circ}\text{C} \text{ to } +65 \,^{\circ}\text{C} \, (-40 \,^{\circ}\text{F to } +149 \,^{\circ}\text{F})$

Relative Humidity 15%-100%

Corrosion Test Method IEC 60068-2-11, 30 days

Ingress Protection Test Method IEC 60529:2001, IP67

Vibration Test Method IEC 60068-2-6

Packaging and Weights

IncludedMounting hardwareWeight, net10 kg | 22.046 lb

