


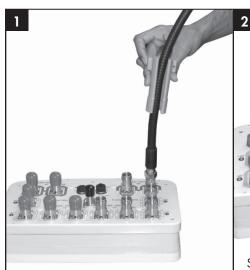
Installation Instructions

4.3-10 Tightening Tool (Part Number TT-4310)

4.3-10 coupling nut tightening tool that slides onto the jumper and over the coupling nut to tighten to a female 4.3-10 port

Bulletin 7709741 Rev C Page 1 of 1






Push cable through the tool slot with hex nut wrench portion of tool facing device.



Slide the tool downwards over the coupling nut until the nut is completely covered and engaged by the tool.



Rotate tool clockwise until it starts skipping over the coupling nut. The TW-4310 wrench can be used for additional leverage.

Tip

If the tool does not skip over the coupling nut, try to apply more force using a wrench to achieve the proper closure force.



Torque Tolerance -0/+2
Torque Value (minimum) 5 N-m | 4 ft lb

The tool is designed to be attached and rotated over coupled connections clockwise until the tool disengages or starts skipping over the coupling nut.

When the inside edge of the tool is worn from repeated disengages or skipping the tool should be replaced.

ANDREW an Amphenol company

2601 Telecom Parkway, Richardson, Texas, 75082, USA www.andrew.com

Technical Support

+1 888 297 6433, Option 3 (Toll Free US and Canada) awpnarsupport@andrew.com

Notice: ANDREW disclaims any liability or responsibility for the results of improper or unsafe installation, inspection, maintenance, or removal practices.

Aviso: ANDREW no acepta ninguna obligación ni responsabilidad como resultado de prácticas incorrectas o peligrosas de instalación, inspección, mantenimiento o retiro.

Avis: ANDREW décline toute responsabilité pour les conséquences de procédures d'installation, d'inspection, d'entretien ou de retrait incorrectes ou dangereuses.

Hinweis: ANDREW lehnt jede Haftung oder Verantwortung für Schäden ab, die aufgrund unsachgemäßer Installation, Überprüfung, Wartung oder Demontage auftreten.

Atenção: A ANDREW abdica do direito de toda responsabilidade pelos resultados de práticas inadequadas e sem segurança de instalação, inspeção, manutenção ou remoção.

Avvertenza: ANDREW declina eventuali responsabilità derivanti dell'esecuzione di procedure di installazione, ispezione, manutenzione e smontaggio improprie o poco sicure.

注意: ANDREW 公司申明對於不恰當成不安全的安裝、檢驗、維修或拆卸操作所導致的后果不負任 何義務和責任

©2025 ANDREW, an Amphenol company. All rights reserved. Amphenol and ANDREW are registered trademarks of Amphenol and/or its affiliates in the U.S. and other countries. All product names, trademarks and registered trademarks are property of their respective owners.